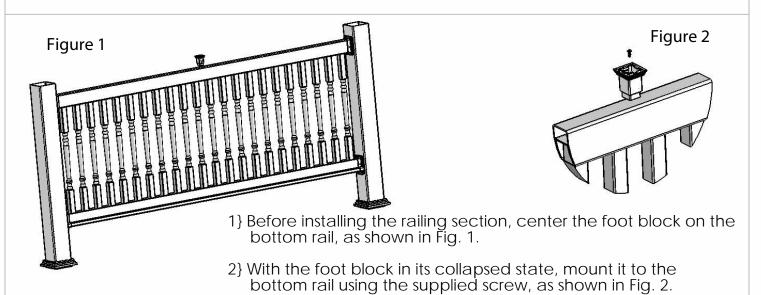
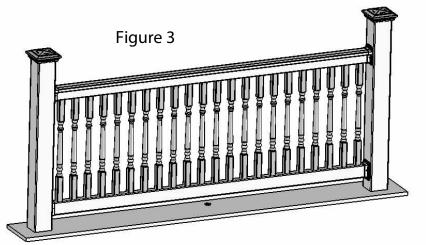
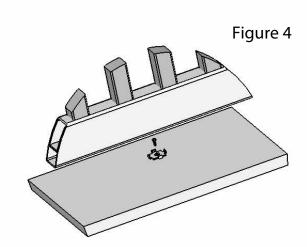
FOOT BLOCK KIT INSTALLATION INSTRUCTIONS







Note: Steps 3 and 4 are only required for Foot Block P/N 1255.

- 3) Center the mounting plate on the decking surface so that it will be in line with the foot block installed on the bottom rail, as shown in Fig. 3.
- 4) Screw the mounting plate to the deck using the supplied screw, as shown in Fig 4.

